


### WHAT'S INCLUDED?



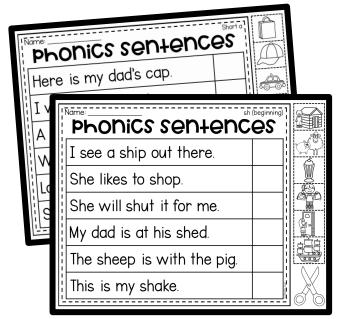
**108 WORKSHEETS** 



**42 WORKSHEETS** 




**8I WORKSHEETS** 



**92 WORKSHEETS** 




**80 WORKSHEETS** 



**89 WORKSHEETS** 

### WORKSHEETS COVER

- Short Vowels
- Digraphs
- Blends
- Long Vowels
- Diphthongs
- Trigraphs
- R-Controlled Vowels
- Double Consonants



# MATCH




### **108 WORKSHEETS**

| Name:<br>PhO<br>Read the wo | <b>NiC</b> s | I Name   | fr-<br>                |      | Short a                  |
|-----------------------------|--------------|----------|------------------------|------|--------------------------|
| fries                       | frog         | Read the | onic<br>words and pasi | S W( | Short a DrdS at matches. |
|                             |              | cat      | map                    | bag  | hat                      |
| fruit                       | fro          | jam      | Van                    | fan  | bat                      |
|                             |              |          |                        |      |                          |

Students read
the words
shown in the
boxes and
locate/paste
the matching
picture.


### PHONICS SEARCH



#### **42 WORKSHEETS**

Students read the words in the word bank at the bottom of the page. Then, they search for the matching picture in the grid.


# PHONICS BUILD IT



#### **81 WORKSHEETS**

Students say the picture name and then paste the letters to spell the words.


### PHONICS SENTENCES



#### **92 WORKSHEETS**

Students read the decodable sentences and then paste the matching picture. This activity is great for comprehension too!


## FIND A WORD



#### **80 WORKSHEETS**

Students read the words and search for them in the find a word.

# SECRET WORDS



#### 89 WORKSHEETS

Students write the beginning sound of each picture to spell put the secret word.